ZANEEN

CENTRIQ 95 TRACK

| Δ | 2 T | n | 1 | 6 - |
|---|-----|---|---|------------|
| | | | | |

base number

Temperature (Diamond)

(Triangle)

Adapter Finish

Options

1.To build a product code in our configurator select the specify button on the base model # product page

2. To build a manual product code on this datasheet choose from the options listed below in blue font and add the suffix to the base model #

GENERAL

Series: Centriq

Subseries: Centriq 95

Brand: Prolicht

Division: Architectural

Mounting Type: Track

Mounting Location: Ceiling

Subcategory: Spots

PHYSICAL

Shape: Cylinder

Diameter (mm): 95

Diameter (in): 3 3/4

Length (mm): 235

Length (in): 9 1/4 Height (mm): 150

Height (in): 5 1/8

Light Distribution: Adjustable / Direct

Weight (kg): 1.495

Weight (lbs): 3.3

Fixture Finish: SSR / BKV / CWI / CRY / HAB / UFT / ITA / RUA / FTG / MYG / LOD / PUS / FRO / FUP / KIA / POP / BLS / SPG / MEY / GOH / GUM / CHC / COM / ABZ / JAG / OBR / MOS / ROR

Fixture Material: Aluminum

ELECTRICAL

Lamp Type: LED (Zhaga Standard)

Input Wattage (W): 26

Total Output Wattage (W): 23.6

Dimming: Tri-Mode (Non-Dimming and Phase Dimming (120Vac only) and 0-10V Dimming)

Driver Included: Yes

Driver Location: Integrated

Driver Type: Constant Current - Universal

Driver Class: Class 2

Input Voltage (V): 120 - 277

Constant Current (MA): 700

LED

Number of LEDs: 1

Color Temperature (°K): 2700 / 3000 / 3500 / 4000

Max. Delivered Lumen (lm): 2148 / 2289 / 2357 / 2405

Nominal Lumen (lm): 3113 / 3317 / 3416 / 3486

CRI: >90 CRI

Lamp Life (hrs): 50000

Upon Request: Special Color Temperature Special Led

OPTICAL

Reflector°: 18 / 26 / 40


Adjustability: Rotational 340°; Tilt 90°

Upon Request: Special Beam Angles

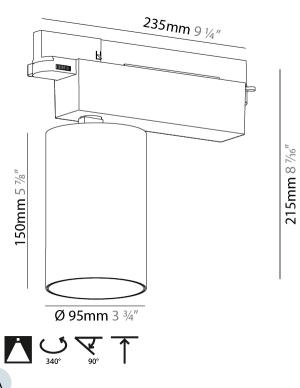
RATINGS AND CERTIFICATIONS

Certified By: Certified for North American Standards

IP rating: IP20







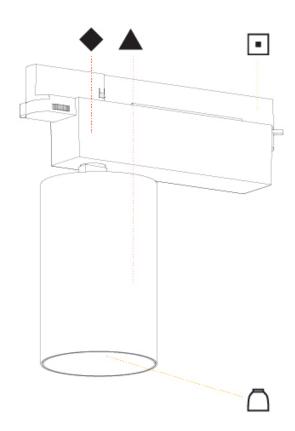




CENTRIQ 95 TRACK

A3T016-

| PROJECT | |
|-----------|---|
| ТҮРЕ | _ |
| SPECIFIER | _ |
| QUANTITY | _ |
| DATE | _ |





ZANEEN®

CENTRIQ 75 TRACK

| Δ31 | Г1 | 1 | 5_ |
|-----|----|---|----|
| | | | |

base number LED Dimm

Color Finishes ing Temperature (Diamond)

nishes Finishes iamond) (Triangle)

Track Adapter Finish Beam Angle Options

 $1. To \ build\ a\ product\ code\ in\ our\ configurator\ select\ the\ specify\ button\ on\ the\ base\ model\ \#\ product\ page$

2. To build a manual product code on this datasheet choose from the options listed below in blue font and add the suffix to the base model #

GENERAL

| Series: Centriq | |
|----------------------------|--|
| Subseries: Centriq 75 | |
| Brand: Prolicht | |
| Division: Architectural | |
| Mounting Type: Track | |
| Mounting Location: Ceiling | |

| Subcategory: Spots |
|-----------------------------------------|
| PHYSICAL |
| Shape: Cylinder |
| Diameter (mm): 75 |
| Diameter (in): 2 15/16 |
| Length (mm): 235 |
| Length (in): 9 1/4 |
| Height (mm): 182 |
| Height (in): $7\frac{3}{16}$ |
| Light Distribution: Adjustable / Direct |
| |

Weight (kg): 1.099 Weight (lbs): 2.42

Installation Requirement: Track or profile system

Fixture Finish: SSR / BKV / CWI / CRY / HAB / UFT / ITA / RUA / FTG / MYG / LOD / PUS / FRO / FUP / KIA / POP / BLS / SPG / MEY / GOH / GUM / CHC / COM / ABZ / JAG / OBR / MOS / ROR

Fixture Material: Aluminum Die Cast

ELECTRICAL

Lamp Type: LED (Zhaga Standard)

Input Wattage (W): 26

Total Output Wattage (W): 23.6

Dimming: Tri-Mode (Non-Dimming and Phase Dimming (120Vac only) and 0-10V Dimming)

Driver Included: Yes

Driver Location: Integrated

Driver Type: Constant Current - Universal

Driver Class: Class 2

Input Voltage (V): 120 - 277

Constant Current (MA): 700

LED

Number of LEDs: 1

Color Temperature (°K): 2700 / 3000 / 3500 / 4000

Max. Delivered Lumen (lm): 1968 / 2097 / 2160 / 2204

Nominal Lumen (lm): 3113 / 3317 / 3416 / 3486

CRI: >90 CRI

Lamp Life (hrs): 50000

Upon Request: Special Color Temperature Special Led

OPTICAL

Reflector°: 20 / 25 / 40


Adjustability: Rotational 340°; Tilt 90°

Upon Request: Special Beam Angles

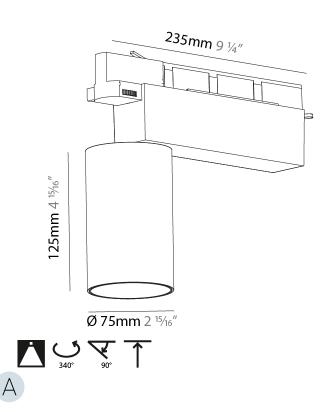
RATINGS AND CERTIFICATIONS

Certified By: Certified for North American Standards

IP rating: IP20





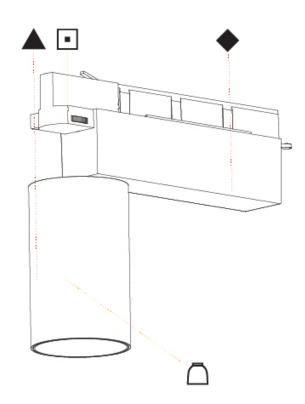




CENTRIQ 75 TRACK

A3T115-

| PROJECT | | | |
|-----------|--|--|--|
| TYPE | | | |
| SPECIFIER | | | |
| QUANTITY | | | |
| DATE | | | |







CENTRIQ

COLOR FINISH CHART

| PROJECT | |
|-----------|--|
| TYPE | |
| SPECIFIER | |
| QUANTITY | |
| DATE | |

Fixture Finish



Digital: Not all screens are calibrated the same, and therefore, colors will appear differently between screens. **Physical:** When texture is involved, there will be variations in color, character and tone within a product series and between product families.

Gun Metal: No Gun Metal finish is alike. It combines a mixture of transparent and black color particles which ensures a highly individual effect and no luminaire being identical. **Champagne Cream, Copper Mine, Ancient Bronze + Jazz Gold:** These finishes have slight fading from specific powder coating production. Each luminaire will slightly vary.





CENTRIQ

| PROJECT | | |
|-----------|--|--|
| TYPE | | |
| SPECIFIER | | |
| QUANTITY | | |
| DATE | | |

LEGEND

| | | | | | special LED (upon request) PGB_PGBW_tunable |
|-----------------------|--------------------------------------------------------------|----------|--------------------------------------------------------------|------------|------------------------------------------------------------------------------------------------|
| <u></u> | floor-mounted | ¥ | pivotable | ⊛ | special LED (upon request) RGB, RGBW, tunable, gold+, meat+, art+, fashion+ |
| 7 | wall and ceiling: recessed and surface mounted | C | rotating | 0 | warm dim / natural dimming LED |
| $\overline{\uparrow}$ | ceiling-mounted and wall-mounted | Œ | illuminate tilted | 0 | rechargeable battery powered |
| \rightarrow | wall-mounted | I | color of suspension cable | | fixture with natural vivid LED (upon request) |
| Y | omni-directional light distribution | 1 | length of suspension cable | CRI | color rendering index |
| $\dot{\Delta}$ | direct light distribution | | reflector degree selection | (K) | color temperature |
| X | direct/indirect light distribution | s s | super spot | LM | lumen (luminous flux) |
| Y | indirect light distribution | * | lens | ₩ | efficacy (lumens per watt) |
| | asymmetric light distribution | 8 | lens pack | UGR | Unified Glare Rating (UGR) range from 5-40 |
| | aura light distribution | 0 | shine ring | * | marine grade (AISI 316 stainless steel) |
| R | round wall or ceiling cut-out | 0 | integrated shine ring with diffuser | 3 | walk on |
| Z) | square wall or ceiling cut-out | | free individual colors 01-29 | ② | drive on |
| 4 | the supplied jig specifies the cutout dimensions | Ĉ | individual colors: 00 (free of charge), 01-25 (extra charge) | DSC | Dark Sky Compliance |
| □ ←,→ | minimum distance (meters) lamp - object | ♦ | luminaire part to be colored (F1) | Ġ | Americans with Disabilities Act (less than 4" off the wall located between 27"-84" from floor) |
| $\hat{\pm}$ | recessed depth | | luminaire part to be colored (F2) | | lamp protected against explosion |
| <u></u> | ceiling thickness in mm | • | luminaire part to be colored (F3) | | blown glass using traditional methods by master glass blower |
| 1 | ceiling thickness selection | | luminaire part to be colored (F4) | ● ® | acoustic material |
| | dimmable DP (phase), DV (0-10V), DD (dali), DS (step-dim) | • | luminaire part to be colored (F5) | | protection class I, protection insulation |
| C. CO | included or excluded LED driver/transformer/ control gear | • | color of 3-circuit adaptor | | protection class II, protection insulation |
| 8 | separately switchable | \odot | indirect diffuser | . . | ETL Certified to UL and CSA Standards |
| 9 | sensor | 0 | direct diffuser | շ (Մը) us | UL Certified to UL and CSA Standards |
| | remote control | (1) | ball-proof (upon request) | ® : | CSA Certified to UL and CSA Standards |
| 9 | available upon request | O | accessory | ② | Certified for North American Standards |

IP RATING

| IP20 | protected against ingress of solid bodies greater than 12.5mm (finger) |
|------|-----------------------------------------------------------------------------------------------------------------------------------------------|
| IP33 | protected against ingress of solid bodies greater than 2.5mm protected against sprays of water up to 60 degrees from the vertical (rain) |
| IP40 | protected against ingress of solid bodies greater than 1mm (wire) no protection against the ingress of moisture |
| IP43 | protected against ingress of solid bodies greater than 1mm (wire) protected against sprays of water up to 60 degrees from the vertical (rain) |
| IP44 | protected against ingress of solid bodies greater than 1mm (wire) protected against water splashed from all directions |
| IP54 | protected against limited ingress of dust (wet rooms/covered outdoor areas) protected against water splashed from all directions |
| IP65 | protected against ingress of dust protected against jets of water |
| IP66 | protected against ingress of dust protected against powerful jets of water or heavy seas |
| IP67 | protected against ingress of dust protected against immersion of water between 15cm - 1m for 30 minutes |
| IP68 | protected against ingress of dust protected against immersion of water under pressure for long periods |

IK RATING

above the surface)

above the surface)

| IK03 | protected against 0.35 joules impact (equivalent to 0.25kg mass dropped from 140mm above the surface) |
|------|-------------------------------------------------------------------------------------------------------|
| IK04 | protected against 0.5 joules impact (equivalent to 0.25kg mass dropped from 200mm above the surface) |
| IK05 | protected against 0.7 joules impact (equivalent to 0.25kg mass dropped from 280mm above the surface) |
| IK06 | protected against 1 joules impact (equivalent to 0.25kg mass dropped from 400mm above the surface) |
| IK07 | protected against 2 joules impact (equivalent to 0.5kg mass dropped from 400mm above the surface) |
| IKOB | protected against 5 joules impact (equivalent to 1.7kg mass dropped from 300mm above the surface) |
| IK09 | protected against 10 joules impact (equivalent to 5.0kg mass dropped from 200mm above the surface) |
| IK10 | protected against 20 joules impact (equivalent to 5.0kg mass dropped from 400mm above the surface) $$ |

protected against 0.14 joules impact (equivalent to 0.25kg mass dropped from 56mm

protected against 0.2 joules impact (equivalent to 0.25kg mass dropped from 80mm